
MODIS ULTRA





IT'S HERE. THE MUCH ANTICIPATED SEQUEL TO OUR MOST POPULAR DIAGNOSTIC TOOL EVER.

If the success of the original MODIS is any indication, new MODIS Ultra is going to be a blockbuster. Because we've taken all the features you loved about the first one, and made it even better.

With enhanced functionality, a faster operating system and a bigger, full-color touchscreen display, it's not just retooled. It's completely re-imagined.

It's also more intuitive, with an 8" screen that can be navigated by touch or by its 4-way thumb pad. And you still have the sophistication and convenience of fully-integrated scanner, lab scope, vehicle-specific communication software and expert information

resources—all in one diagnostic tool.

More than codes and data, MODIS Ultra also includes the relearns, adaptations and functional tests you need to finish the repair. So you can fix more cars, faster and more accurately than ever before. And that's not just sci-fi. It's reality.





MODIS Ultra offers an unusual combination of sophistication and simple operation, suited to any tech—from rookies to seasoned diagnostic specialists.

Now booting up in just five seconds, it lets you read trouble codes and live data in less than 30 seconds. And its exclusive Fast-Track® Guided Component Tests pinpoint the root cause of the problem, quickly verifying component failures and adding confidence to any diagnosis.

For even more convenience, you can access its exclusive vehicle-specific Fast-Track Troubleshooter for millions of expert tips and timesavers. It's also the first Snap-on diagnostic tool to launch with a software subscription option, ensuring that you're always using the tool to its maximum potential.

Bottom line, we haven't just reinvented a popular diagnostic concept. With complete start-to-finish diagnostics, MODIS Ultra will reinvigorate your productivity. And your bottom line.





ULTRA CONVENIENT

- Integrated scanner, scope and expert information in one tool
- Single keyless adapter for all vehicles with 16Pin DLC

 allows complete vehicle scanning without stopping
 to change keys
- Operate with either the 8" touchscreen functionality or 4-way thumb pad
- Internal storage for upgrades/user data on Micro SD card
- PC Connectivity via USB port; save/share/view/print files via ShopStream™
- Dimensions: 28.4cms x 5.1cms x 15.2cms
- Weight: 1.2 kilos

ULTRA CAPABLE

- · Digital/graphing multi meter
- · 2-channel high-speed lab scope
- Fast-Track® Guided Component Tests in the tool including guided test procedures, automatic meter set-up, connection tips, connector diagrams, waveform library, known good test values

ULTRA FUNCTIONAL

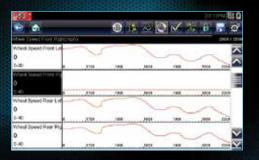
- OEM-specific coverage for vehicles from 1980 onwards
- Coverage for most popular systems engine, transmission, airbag, ABS, body controls, steering, suspension, TPMS, power management, hybrid systems, lighting, instruments, climate, park assist and more
- Capabilities include coverage for vehicle-specific codes, live data, functional tests, reset/relearn

ULTRA FAST

- Embedded SMX Operating System—dedicated to diagnostic functions for fast, reliable operation
- Super-fast boot up ready to use in 5 seconds
- Snap-on Fast-Track Troubleshooter database provides technicians with a significant productivity solution by putting extensive tips and timesavers at a tech's fingertips



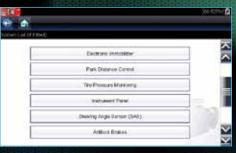
RE-IMAGINED RETOOLED REBORN.



Consistent navigation for all OEMs. Digital and graphing display plus powerful scan tool functions to make the job easier: custom data lists, zoom view, min/max capture, triggers, record up to 2000 frame data movies.



Complete the job faster with automated tests like cylinder contribution, service reset, caliper rewind, brake bleed, evap, throttle initialization, tire calibration, VIN read write, steering angle reset.



Don't settle for generic coverage and functions. Get more coverage on more of the systems technicians see most, including newer technologies like steering angle sensor, TPMS, hybrid power and park assist.



OEM-specific code definitions are shown on screen in plain language. Plus code tips and symptom tips help show cause and effect for exclusive insight only available from Snap-on.



CUSTOMER CARE TECHNICAL SUPPORT

When you choose a Snap-on® diagnostic tool, you gain a long-term partner.

Experienced Snap-on Customer Care Representatives are available to support you on our

Diagnostics Hotline at 02 9837 9130 or for Snap-on Tools customer service on 1800 810 581



To learn more, talk to your Snap-on Representative, or visit www.snapontools.com.au/diagnostics

Snap-on is a trademark of Snap-on Incorporated. @Snap-on Incorporated 2013. All other marks are trademarks of their respective holders. Pictures are for illustration purposes only. Specifications are subject to change without notice.